Panel Session: Standardization

Standardization process in IEC

ISPLC 2011, April 3-6 2011

Alfredo Sanz

Member of PRIME Alliance's Management Committee COO and Founder of ADD Semiconductor

alfredo.sanz@addsemi.com





Introduction

- This session will show the standardization process in IEC that the Open Meter project is promoting.
- This includes the coordinated standardization process in IEC of all the communications layers of
 - PRIME,
 - G3,
 - PLAN(SFSK in France)
 - Meters & More (FSK & BPSK in Italy and Spain)





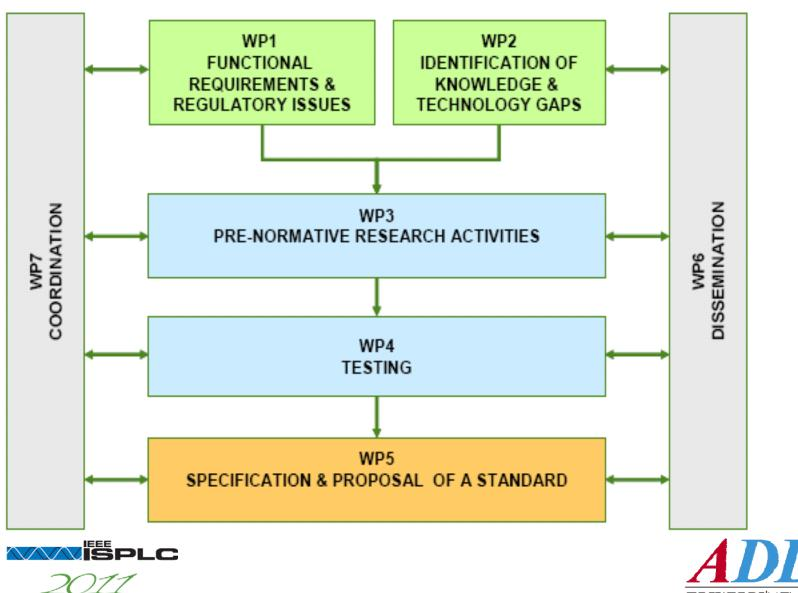
Open Meter project

- The main objective of the OPEN meter project is to specify a comprehensive set of open and public standards for AMI, supporting electricity, gas, water and heat metering, based on the agreement of all the relevant stakeholders in this area, and taking into account the real conditions of the utility networks so as to allow for full implementation.
- The Scope of the project is to address knowledge gaps for the adoption of open-standards for smart multi-metering equipments and all relevant aspects regulatory environments, smart metering functions, communication media, protocols, and data formats are considered within the project.
- The result of the project will be a set of draft standards, based on already existing and accepted standards wherever possible. These standards include the IEC 61334 series PLC standards, the IEC 62056 DLMS/COSEM standards for electricity metering, the EN 13757 series of standards for utility metering other than electricity using M-Bus and other media. These existing standards will be complemented with new standards, based on innovative solutions developed within the project, to form the new body of AM / smart metering standards. The resulting draft standards will be fed into the European and International standardization process.
- The project is strongly coordinated with the smart metering standardization mandate given by the European Commission to the European Standardization Organizations, CEN, CENELEC and ETSI.

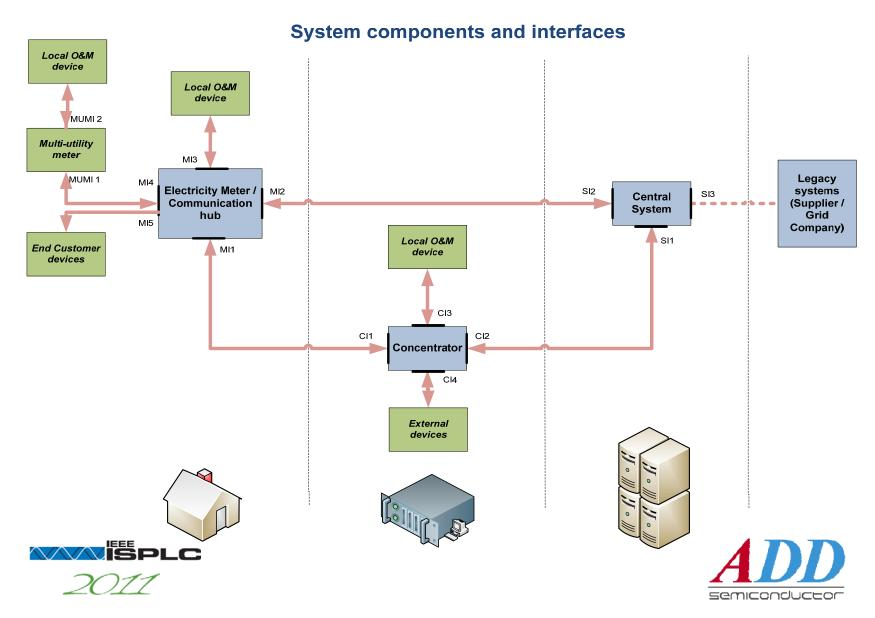




Open Meter project



Open Meter project



OPEN meter Project in the EU standardizations activities

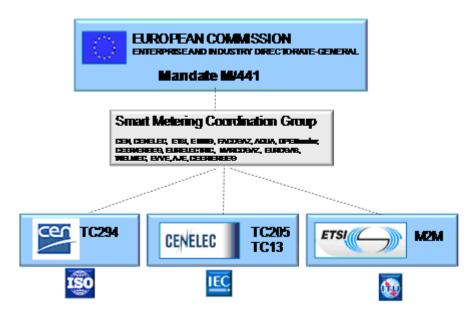
- The coordination between the OPEN meter Project and the EU standardizations activities has been adapted considering mandate M/441 for smart metering standardization issued by the European Commission.
- The OPEN meter Project profits from the thrust of standardization activities created by the mandate.
- During year one the WP5 approach towards the standardization organizations was to create awareness and to prepare the standardization organizations for the results of the OPEN meter Project.
- In year two the focus is shifted towards the delivery and the adaptation of the results of WP 1 to 4 for smooth integration into the on-going standardization projects.





The standardization Environment

- The objective of WP5 is to perform the last step of the OPEN meter Project: to launch the official standardization process for the results achieved in WP1 to WP4.
- In order to successfully achieve this objective, two steps were identified:
 - Step1: The appropriate standardization committees were evaluated and prepared for cooperation with OPEN meter.
 - Step2: The OPEN meter Project must provide the appropriate documents which can be launched as extensions to existing standards or as new standards
- The execution of the M/441 mandate is coordinated by the newly established "Smart Metering Coordination Group".
- The OPEN meter Project is represented in the M/441 Coordination Group (SMCG) to make sure that the standardization proposals resulting from OPEN meter are aligned with the work of SMCG







Contributions of the Open Meter project

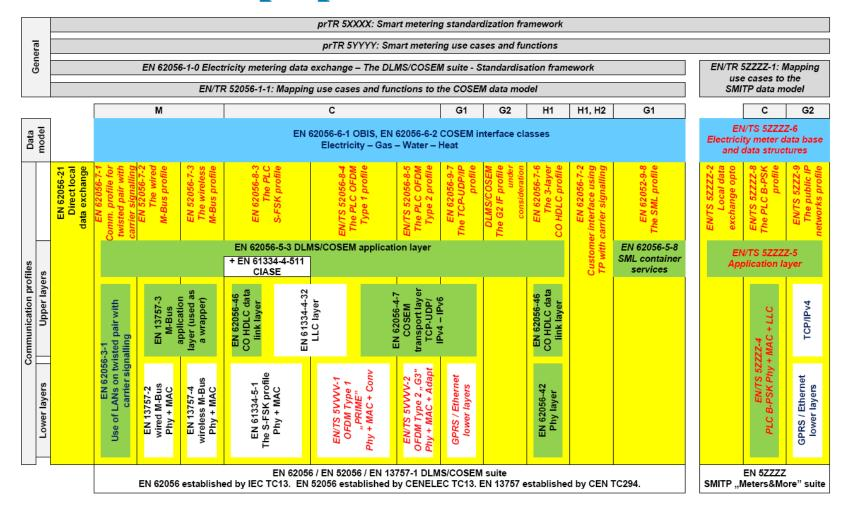
у	5(6)2056-1y Framework All TRs in this column	5(6)2056-2y Local interface OM: MI3	5(6)2056-3y Lower layers Twisted Pair	5(6)2056-4y Lower layers	5(6)2056-5y Application L	5 (6)2056-6y Data models	5(6)2056-7y Profiles HAN OM: MI5 MUMI1-MI4	5(6)2056-8y Profiles NAN/LAN OM: MI1-CI1	5(6)2056-9y Profiles WAN OM: MI2-SI2 CI2-SI2
0	Standardization framework, architecture								
1	Use Cases + Services	Direct local data exchange	Use of LAN on twisted pair with carrier signalling "Euridis"	PSTN with Link+ protocol	Euridis AL (with DLMS)	Object identification system (OBIS)	DLMS/COSEM on Euridis		
2	Mapping the COSEM model to services			PL for CO async data exchange	Euridis DLMS Mgt. Server	COSEM Interface classes	DLMS/COSEM on M-Bus wired		
3					COSEM AL (with xDLMS)		DLMS/COSEM on M-Bus w-less	DLMS/COSEM on PLC S-FSK	
4				PLC PRIME PHY + MAC				DLMS/COSEM on PLC PRIME	
5		Local interface one way "TIC"		PLC G3 PHY + MAC			DLMS/COSEM w-less (also for NAN)	DLMS/COSEM on PLC G3	
6				DL using HDLC protocol			DLMS/COSEM on 3-layer HDLC (local IF)		DLMS/COSEM on 3-layer HDLC (PSTN, GSM)
7				COSEM TL for IPv4 + IPv6					DLMS/COSEM on IP
8					SML container services				COSEM on SML services
ОМ	Mapping the MORE model to services	MORE local if		PLC MORE PHY + MAC	MORE AL	MORE data model	MORE on PLC (in home)	MORE on PLC	MORE on IP

PL: Physical layer – MAC: Medium Access Control sublayer – DL: Data link layer – TL: Transport layer – AL: Application layer – CO: Connection oriented Existing standards – Contributions from OPEN mete OM: D5.1/2





Standard map update







DLMS/COSEM PRIME PLC architecture

